



Blackpeak is a leading independent investment banking & advisory firm

- We are an independent corporate advisory firm based in Sydney providing corporate finance and strategic advice on mergers & acquisitions, strategy and capital raisings
- We strive to be our client's trusted adviser and confidant and are focused on building long term relationships with clients to assist them achieve their growth ambitions and maximise value
- Blackpeak is the most active independent adviser to technology growth companies in ANZ, completing ~35+ technology transactions in the last 6 years



Mergers & acquisitions

- Strategic and financial evaluation
- Execution of private and public market transactions including takeover defence
- Designing optimal sale processes to create competitive tension to maximise value
- Negotiating and structuring complex transactions



Strategic advice

- Evaluate all options to maximise shareholder value
- Identify & evaluate acquisition targets
- Portfolio review to consider value impacts of potential divestments
- Balance sheet & capital structure advice
- Capital management options including dividend policy and other initiatives



Capital raising advisory

- Private capital raising including pre-IPO financing
- Advice on IPOs and secondary equity capital raisings including both initial planning, structuring and execution
- Debt and hybrid raisings





AGC strategic alliance: leading local coverage + global distribution

AGC Partners

- Leading tech investment bank: AGC is ranked as the most active boutique bank dedicated to tech, having completed more than 390 M&A and growth equity transactions since inception in 2003. More than 50 professionals, including 20 partners, with offices in Boston (HQ), Silicon Valley, New York, Chicago, Dallas, Los Angeles, Minneapolis, Austin, Atlanta and London
- Strong connectivity with buyers/ investors: relationships with over 1,000 technology investors and strategic buyers across North America, Europe, and Asia
- **Domain knowledge**: Experience and in-depth domain knowledge across all key technology sub-sectors including Application Software, Cybersecurity, Defence Technology, Digital Media / Internet, Energy & Industrial Tech, FinTech, Healthcare IT & Life Sciences, Infrastructure / Cloud, Internet of Things, Mobility Solutions, Semiconductors and Tech-Enabled Services
- **Industry conferences**: AGC runs industry conferences in Boston, San Francisco, London and Las Vegas, providing one-on-one meetings with strategic tech acquirers, investors, and emerging growth companies

Benefits for Blackpeak's clients

- Alliance will uniquely position Blackpeak to provide global technology investment banking capabilities, combined with leading local coverage, service and support to technology growth companies in ANZ that are institutional size and quality
- Alliance enhances Blackpeak's access to strategic acquirers and investors in US and Europe as well as proprietary market intelligence and industry content (particularly relevant in the context of running sell side M&A or capital raising processes)

Blackpeak and AGC's Global Reach



- Leading local coverage to service ANZ tech Co's
- Extensive experience in tech financing + M&A
- Global investor/ buyer connectivity (APAC, USA, EU)



Blackpeak service offerings



PRE-IPO CAPITAL

Experienced in advising companies with the final round of private fundraising before an IPO by considering investor suitability and structuring alternatives



PRIVATE CAPITAL

Assisting companies and founders find the right partner for growth and/or selldown



With a focus on sell-side M&A. Blackpeak has a track record of achieving outstanding outcomes for our clients.

PRIVATE M&A ADVISORY



Extensive experience in management and execution of IPO's and equity capital markets transactions with significant shareholder value realised by our clients

IPO and ECM ADVISORY





Extensive public markets M&A experience and capability sets Blackpeak apart from boutique competitors



Blackpeak is a leading adviser to technology companies in Australia & NZ

























Financial Adviser

blackpeak



















Blackpeak is a leading adviser to technology companies in Australia & NZ



































Deep domain expertise in ANZ technology markets

Proprietary insights and detailed sector analytics

- Blackpeak has deep domain expertise across multiple ANZ technology sectors in both the private and public market
- We have a deep understanding of listed technology companies and key metrics
- We create in-house technology sector reports that contain detailed sector analytics and valuation benchmarking data
- Blackpeak offers a differentiated service for clients in the technology sector based on a highly analytical approach and our focus on understanding the value proposition and key valuation drivers of our clients


















SaaS

Software

Online Classifieds

Tech Enabled Services

Online/ **Digital**

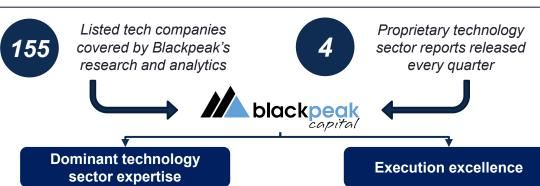
Tech Hardware & Equipment

Fintech

IT Services

The most comprehensive ANZ technology database

- Technology market themes
- Private equity and venture capital financing
- Private and public market M&A
- Technology IPOs
- Public comparables
- Valuation and performance benchmarking
- Technology deal metrics





Senior corporate finance professionals

Name/	position	Prior experience	Education/ experience	Years of experience
Ex ma	ax Billingham ecutive Chairman x@blackpeakcapital.com.au +61 417 208 845	Credit Suisse Ferrier Hodgson	 Formerly a Managing Director at Credit Suisse Qualified as a chartered accountant Global experience, worked in New York and London INSEAD, MBA Bachelor of Business, University of Technology Sydney 	28
Ma sco	cott Colvin anaging Director ott@blackpeakcapital.com.au re1 416 335 455	CREDIT SUISSE WILSONS	 Prior to founding Blackpeak Capital, Scott held senior positions with Credit Suisse and Wilson HTM AGSM UNSW, Executive MBA London Business School, Masters in Finance Graduate Diploma, FINSIA Bachelor of Commerce, UNSW 	23
Dir jam	mie Taylor rector nie@blackpeakcapital.com.au r61 414 922 560	Merrill Lynch WILSONS	 Previous roles include Head of Australian Institutional Sales for Merrill Lynch (London-based), and Head of Corporate Finance For Wilson HTM (Sydney-based) Bachelor of Economics, Monash University 	35
Dir ton	om Ng rector n.ng@blackpeakcapital.com.au +61 490 796 752	CREDIT SUISSE BANK OF ENGLAND	 Formerly a senior FIG banker at Credit Suisse and regulator at Bank of England Oxford University, MPhil (Economics) B. Econ (Hons), UNSW Graduate of Royal Military College, Duntroon 	22



Agenda

- 1. Market snapshot
- 2. Fintech public equity capital raisings
- 3. Fintech private capital raisings
- 4. Fintech mergers and acquisitions
- 5. ANZ Comparable listed companies





Market snapshot





Market snapshot – financial technology



- During H2 CY2020 both global markets and the ANZ fintech index continued to soar as investors generally underestimated the impact of both central bank and government stimulus measures.
- But many equity strategists remain extremely cautious due to the apparent disconnect between the market and the real economy.
- Our ASX fintech index erased all losses from the COVID-related crash and is now trading at record high valuation multiples (the index is up ~420% from the March lows). This had been largely driven by the sharp rebound in BNPL valuations with Afterpay reaching an intraday high of \$123 before the close of 2020.
- Outside of BNPL, the challenger banks sector witnessed a closure of Xinja one week before Christmas and acquisition of 86 400 by NAB (early 2021).



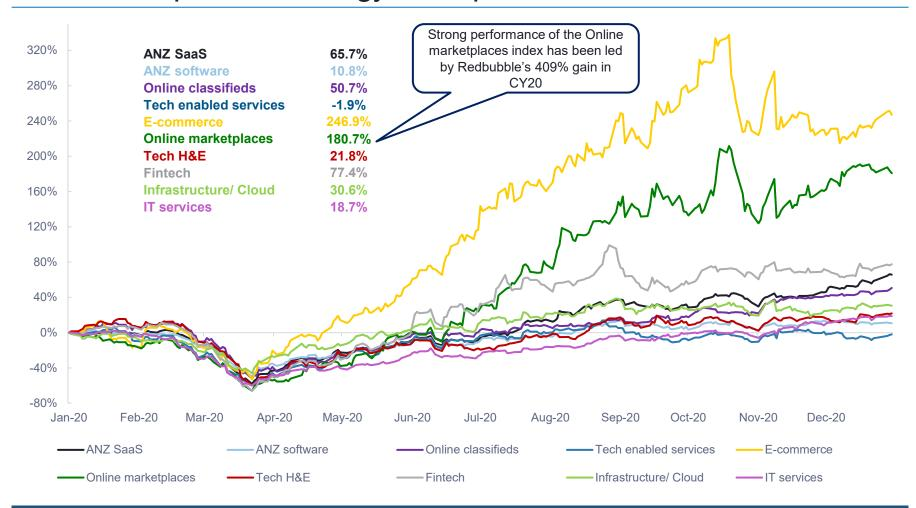
- The active local sectors continue to be non-bank lending and payments with the big 4 banks continuing to divest non-core assets. Internationally, several high profile fintech's have utilised SPACs to go to public quickly (e.g. SoFi, Payoneer)
- In payments, both domestic and international players are seeking to make inroads in the sector. Notable activity included Mastercard's A\$171m joint venture with Australian cross-border payments provider Wameja. Domestically the 3-way merger of the domestic payment systems (BPAY, eftpos and NPP) is aimed at fighting off Visa / Mastercard's increasing share of debit payments. ANZ sold its merchant acquiring business into a JV with Worldline.
- Internationally, a number of financial data and regtech transactions dominated H2 deals. Refinitiv and Nasdag each taking part in multi-billion dollar deals. S&P Global also announced the A\$63bn merger with NYSE listed financial information provider (IHS Markit).



- Local fintech capital raisings have been skewed towards the payments space. BNPL companies like Laybuy and Payright both raised pre-IPO capital in 1HFY21, before going onto to hit the ASX.
- The major local raisings were Judo Bank raising A\$280m from overseas investors in December 20 at a post money valuation of \$1.6 billion. Brighte raised \$100m led by Grok Ventures.
- IPO activity was very strong in 2HCY20 focused on non-bank lending and BNPL.



CY20 Blackpeak technology index performance¹



Blackpeak tech indices have all recovered strongly from their March lows, with E-commerce and online marketplaces significantly outperforming other tech indices







Public equity capital raisings





ASX fintech IPO tracker

		Overview		IPO details			
Company	IPO date	Primary business segment	Raising size (A\$m)	IPO price	Current price	Current market cap (A\$m)	Return since IPO
after pay^7	May-16	Buy now pay later	25.0	\$1.00	\$118.00	33,648.3	11700.0%
ChimpChange	Jun-16	Payments	15.0	\$0.80	\$0.13	49.7	(84.4%)
credible	Dec-17 ¹	US lending marketplace	67.0	\$1.21	n.a.	n.a.	n.a.
∞ identitii	Oct-18	Regtech	11.0	\$0.75	\$0.16	22.0	(78.7%)
/ splitit	Jan-19	Buy now pay later	12.0	\$0.20	\$1.30	579.8	547.5%
Powerwrap	May-19	Wealth management	17.4	\$0.35	\$0.33	68.3	(7.1%)
prospa	Jun-19	SME lending	109.6	\$3.78	\$0.85	137.6	(77.5%)
QuickFee.	Jul-19	Payments	13.5	\$0.20	\$0.40	88.9	100.0%
sezzle	Jul-19	Buy now pay later	43.6	\$1.22	\$6.17	1,208.9	405.7%
FINEOS	Aug-19	Insurtech	211.0	\$2.50	\$3.70	1,116.0	48.0%
tyro	Dec-19	Payments	287.1	\$2.75	\$3.19	1,619.4	16.0%



ASX fintech IPO tracker

		Overview		IPO details			
Company	IPO date	Primary business segment	Raising size (A\$m)	IPO price	Current price	Current market cap (A\$m)	Return since IPO
moneyme	Dec-19	Personal lending	45.0	\$1.25	\$1.46	250.3	16.8%
openpay	Dec-19	Buy now pay later	50.0	\$1.60	\$2.26	244.1	41.3%
V LAYBUY	Sep-20	Buy now pay later	80.1	\$1.41	\$1.30	226.8	(7.8%)
Plenti	Sep-20	Online personal lender	55.0	\$1.66	\$1.21	204.4	(27.1%)
C credit clear	Oct-20	Payments	15.0	\$0.35	\$0.75	168.1	112.9%
Zebit.	Oct-20	Buy now pay later E- commerce platform	35.0	\$1.58	\$0.98	92.0	(38.3%)
Harmoney	Nov-20	Online personal lender	92.5	\$3.50	\$3.00	302.7	(14.3%)
CASHREWARDS"	Dec-20	Diversified	65.0	\$1.73	\$1.80	141.9	4.0%
▲ Liberty	Dec-20	Non-bank lender	320.7	\$6.00	\$7.83	2,377.2	30.5%
20 payright	Dec-20	Buy now pay later	18.5	\$1.20	\$1.00	89.1	(16.7%)



ASX fintech IPO pipeline

	Overview	IPO details
Company	Primary business segment	Expected timing
XCHG	Pay-on-demand platform	2021
XCHG XPANSIV CBL HOLDING GROUP	ESG marketplace	2021
Sniip	Payments	2021
Limepay	BNPL	2021
OpenMarkets Group	Trading and markets technology	2021
SocietyOne	Non-bank lending	2021
pepper money	Non-bank lending	2021
Latitude Financial Services	Non-bank lending	2021
(((())) IGNITION ADVICE	Financial advice software	2022
Superhero YOUR MONEY, YOUR MOVE.	Online brokerage platform	2022
judobank	Challenger bank	2022



ANZ fintech secondary raisings (> A\$10m)

Overview				Purposes	Details		
Company	Raising date	Category	Ticker	Use of proceeds	Market cap at issue (A\$m) ¹	Raising size (A\$m)	Premium (Discount) to last close ²
wis r	Jan-20	Lending	ASX:WZR	Product development, balance sheet flexibility	194.2	35.5	(21.3%)
smartpay	May-20	Payments	NZSE:SPY	Balance sheet flexibility	83.8	15.0	(9.7%)
after pay∧7	Jul-20	Payments	ASX:APT	Working capital, acquisitions/ investments	18,228.2	783.5	(2.9%)
2 humm°	Aug-20	Buy now pay later	ASX:HUM	Working capital, acquisitions/investments	505.8	140.0	(12.6%)
QuickFee.	Sep-20	Lending	ASX:QFE	Working capital, product development/ R&D	122.4	17.5	(9.4%)
splitit	Aug-20	Buy now pay later	ASX:SPT	Working capital, product development/ R&D	578.4	100.0	(4.8%)
\$ 9SPOKES	Aug-20	RegTech	ASX:9SP	Accelerate international expansion	46.3	10.1	(18.2%)
• Now Pay Digital	Nov-20	Payments	ASX:IOU	Working capital, product development/ R&D	84.1	10.0	(12.8%)
z ip	Dec-20	Buy now pay later	ASX:Z1P	Product development/R&D, acquisitions/investments	2,890.8	120.0	(4.1%)



Trading day prior to issuance

Trading day prior to announcement





Private capital raisings





Domestic: Selected fintech private capital raisings

Overview			Details			
Company	Raising date	Category	Investor(s)	Raising size (A\$m)		
picture wealth	Jun-20	Wealth & Super	n.d.	12.01		
ΒΔΝΧΔ	Jun-20	Wealth & Super	ASX Limited; Thorney Investment Group; OKCoin	2.9		
azupay	Jul-20	Payments	Tattarang	n.d.		
R payright	Jul-20	Payments	Escala Partners	12.0		
V LAYBUY	Jul-20	Payments	Perennial; Bombora Investment Management; Saville Capital	10.0		
centrapay	Sep-20	Payments	Amatil X	n.d.		
Superhero YOUR MONEY, YOUR MOVE.	Sep-20	Wealth & Super	Larry Diamond; Philip Crutchfield; Leon Zwier; Garen Azoyan	8.0		
Marketlend	Sep-20	Non-bank/ lending tech	Crayhill Capital Management LP	137.4 ¹		
Capify	Sep-20	Non-bank/ lending tech	n.d.	14.0		
FinClear	Oct-20	Wealth & Super	Magellan Financial Group Limited	20.0		
Limepay	Oct-20	BNPL	n.d.	21.0		
beforepay	Nov-20	Non-bank / lending tech	n.d.	4.0		

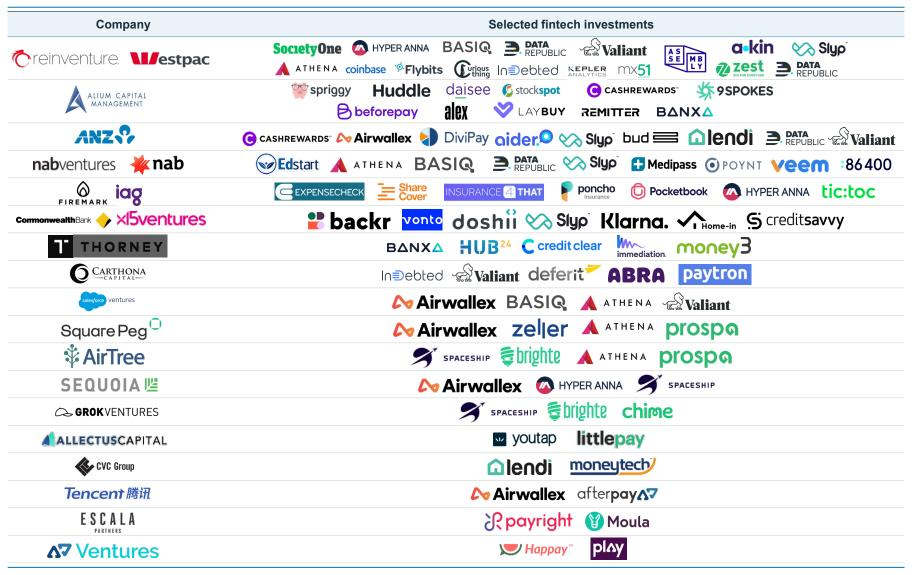


Domestic: Selected fintech private capital raisings

Company	Raising		Details		
	date	Category	Investor(s)	Raising size (A\$m)	
Finsp <u>o</u>	Nov-20	Non-bank/ lending tech	n.d.	2.7	
bookĭpı	Nov-20	Payments	Our Innovation Fund	1.6	
aider.	Nov-20	Data	ANZi Ventures	n.d.	
s brighte	Dec-20	BNPL	AirTree Ventures; Qualgro Partners; Grok Ventures; Skip Capital	100.0	
TradeWindow	Dec-20	Regtech	ASB Bank Limited; Quayside Holdings Limited	6.0	
judobank	Dec-20	Challenger bank	n.d.	280.0	
Zagga	Dec-20	Non-bank lending	Crowd Bank	50.0 ¹	



Active fintech investors in Australia





Global: Selected fintech private capital raisings

	Overview		Details		
Company	Raising date	Category	Investor(s)	Raising size (A\$m)	Country
Ui Path [®]	Jul-20	RPA	Alkeon Capital Management; Accel; Coatue Management; Dragoneer Investment Group; IVP; Madrona Venture Group; Sequoia; Tencent; Tiger Global; Wellington Management Group; T. Rowe Price	322	
quantexa	Jul-20	Regtech	Evolution Equity Partners; Dawn Capital; AlbionVC; HSBC; British Patient Capital; ABN AMRO Ventures; Accenture Ventures	91	
Comply Advantage	Jul-20	Regtech	Ontario Teaches' Pension Plan; Index Ventures; Balderton Capital	70	
RIPJAR	Jul-20	Regtech	Accenture; Long Ridge Equity Partners; Winton Capital	51	
GONG	Aug-20	Regtech	Coatue Management; Index Ventures; Salesforce Ventures; Thrive Capital; Battery Ventures; Next World Capital; Norwest Venture Partners; Sequoia; Wing Venture Capital	279	
bblo	Aug-20	Payments	Sprints Capital; Citi Ventures; HPE Growth Capital	69	
affirm	Sep-20	BNPL	Fidelity; GIC; Spark Capital; Baillie Gifford; Durable Capital Partners; Founders Fund; Lightspeed Venture Partners; Wellington Management Group	685	
robinhood	Sep-20	Wealth	D1 Capital Partners; Coatue Management; Index Ventures; Salesforce Ventures; Thrive Capital; Battery Ventures; Next World Capital; Norwest Venture Partners; Sequoia; Wing Venture Capital	930	
chime	Sep-20	Challenger bank	Access Technology Ventures; Coatue Management; Dragoneer Investment Group	820	
Klarna.	Sep-20	BNPL	Silver Lake; GIC; HMI Capital; BlackRock	891	-
>>>> MARQETA	Oct-20	Payments	Mastercard	n.d.	
ARazorpay	Oct-20	Payments	GIC; Sequoia Capital India; Ribbit Capital; Tiger Global; Y Combinator; Matrix Partners India	138	•
PAYRIX	Oct-20	Payments	Blue Star Innovation Partners; Providence Equity Partners	31	
₩ Drive Wealth	Oct-20	Wealth & Super	Point72 Ventures; Raptor Group; SBI Holdings; Route 66 Ventures; Mouro Capital; Fidelity International Strategic Ventures	79	
PrimaryBid	Oct-20	Wealth & Super	LSE Group; Draper Esprit; OMERS Ventures; ABN AMRO Ventures; Pentech Ventures; Outward; Fidelity International Strategic Ventures	69	
Wealthsimple	Oct-20	Wealth & Super	TCV; Greylock Partners; Meritech Capital Partners; Two Sigma Ventures; Allianz X	121	*



Global: Selected fintech private capital raisings

	Overview		Details		
Company	Raising date	Category	Investor(s)	Raising size (A\$m)	Country
Chargebee	Oct-20	Payments	Steadview Capital Management; Insight Partners; Tiger Global	77	•
unqork	Oct-20	Automation	Blackrock; Goldman Sachs; HP; Eldridge Industries; Fin Venture Capital; Aquiline Capital Partners; March Capital; CapitalG Management Company; Blue Collective	341	
Link Aja!	Nov-20	Payments	PT BRI Ventura Investama; PT Telekomunikasi Selular; GrabTaxi Holdings; Mandiri Capital	138	
OakNorth	Nov-20	Challenger bank	Abrams Capital; Toscafund Asset Management; HighSage Ventures; Sumitomo Mitsui Banking Corporation; undisclosed investors	357 ¹	
W Happay [™]	Nov-20	BNPL	AP Ventures	14	*}
Railsbank	Nov-20	OpenBanking	Middlegame Ventures; Ventura Capital; Mitsui Fudosan Co; Anthos Capital; Global Brain Co; Firestartr LLP; Moneta Seeds; Clocktower Technology Ventures	51	
кепапда	Nov-20	Supply Chain Financing	Bay Group Holdings (49% JV)	n.a.	(*
ADDEPAR	Nov-20	Wealth & Super	WestCap Management; Sway Ventures; Eight Partners	160	
<u>Hippo</u>	Nov-20	Insurance	Mitsui Sumitomo Insurance Co.	476	
GOCARDLESS	Dec-20	Payments	Bain Capital Ventures	125	
salad	Dec-20	Computer sharing	Carthona Capital; Royal Street Ventures; Kickstart Seed Fund	4	
SALARY	Dec-20	Non-bank/ lending tech	Experian Ventures; Legal & General Group	36	
# zılch	Dec-20	BNPL	Gauss Ventures; undisclosed investors	40	
tink [*]	Dec-20	OpenBanking	Poste Italiane; Eurazeo; Dawn Capital; Heartcore Capital; Opera Tech Ventures; HMI Capital; PayPal Ventures; ABN AMRO Ventures	137	+
⋈ monzo	Dec-20	Challenger bank	Accel; General Catalyst Partners; Kaiser Permanente Ventures; Novator Partners; Vanderbilt University; Y Combinator; Passion Capital Investments; Thrive Capital; Reference Capital Management; Stripe; Roofoods; Orange Digital Ventures Africa; Goodwater Capital; TED Global	228	







Mergers and acquisitions





Domestic: Selected fintech mergers and acquisitions

		Transaction overview		Details
Target	Date	Category	Acquirer	Transaction value (A\$m) ¹
Right2Drive	Jul-20	Vehicle hire	GROWTH A FACTOR	26.5
Skippr	Jul-20	Non-bank/ lending tech	early pay [©]	6.4
CAPITAL FINANCE	Aug-20	Non-bank/ lending tech	Angle	n.d
C waddle	Aug-20	Non-bank/ lending tech	xero	80.0
<u>wam</u> eja	Sep-20	Payments	mastercard.	171.1
wirecard Australian and NZ business assets	Sep-20	Diversified	change.	6.5
L <u>o</u> nsec	Sep-20	Wealth & Super	generation development group	73.22
PREMIER Payment platform	Oct-20	Payments	linkly	n.d
IntegraPay	Oct-20	Payments	PAYRIX	n.d
ACCESS	Oct-20	Lending	QPF GROUP	9.2
Clover.com.au	Oct-20	Wealth & Super	SuperEd	n.d
XPLORE WEALTH	Oct-20	Wealth & Super	HUB ²⁴	59.2



Transaction values include potential earnouts

Generation Development Group acquired a 37% stake in Lonsec for \$27.1m

Domestic: Selected fintech mergers and acquisitions

	Т	ransaction overview		Details
Target	Date	Category	Acquirer	Transaction value (A\$m) ¹
beemit	Nov-20	Payments	eftpos	56.0
PLAN (NAB subsidiary)	Nov-20	Banking	Loan Market	n.d
Swift POS	Nov-20	Payments	MSL, solutions	9.7
by Comply Path	Nov-20	Regtech	InPayTech Integrated Payment Technologies Limited	19.5
AFS AUTOMOTIVE FINANCIAL SERVICES	Dec-20	Non-bank/ lending tech	money3	10.8
Atta	Dec-20	IT Services	Synechron Oightal/Business Consulting/Technology	n.d
ANZ Merchant acquiring business JV	Dec-20	Payments	Worldline	485.0
eftpos	Dec-20	Payments	BPAY	n.d²
New Payments Plasform	Dec-20	Payments	BPAY	n.d²
≙ Aussie	Dec-20	Non-bank/ lending tech	△ lendi	n.d
my Life ©finance	Dec-20	Banking	challenger 💸	35.0



Global: Selected fintech mergers and acquisitions

		Transaction overview	Deta	Details		
Target	Date	Category	Acquirer	Transaction value (A\$m) ¹	Target country	
Multi Plan.	Jul-20	Payments	CHURCHILL CAPITAL III	15,830 ²		
Paysafe: Pay Later	Jul-20	Payments	heidelpay	n.a.		
instantor	Jul-20	Regtech	tink [*]	n.a.		
EllieMae	Aug-20	Non-bank/ lending tech	ıce	15,509		
paya	Aug-20	Payments	Fig.	1,756 ²		
☆ Sendwave	Aug-20	Payments	W WorldRemit	697		
pagantis	Aug-20	Payments	afterpay<>	82	**	
trade gecko	Aug-20	Inventory SaaS	ıntuıt	112	C :	
empatkali	Aug-20	Payments	afterpay<>	n.a.		
Kabbage [*]	Aug-20	Non bank/ lending tech	AMERICAN EXPRESS	n.a.		
Opendoor	Sep-20	Proptech	IPO 2.0 SOCIAL CAPITAL HEDOSOPHIA HOLDINGS	6,567 ²		
≋sia	Oct-20	Payments	nexi	n.a.		
avaloq simplicity for a new era	Oct-20	Infrastructure	NEC	3,116	•	
INVESTEDGE	Oct-20	Regtech	FEATHERING ILL	n.a.		
Seedly	Oct-20	Wealth	C∕mpareAsia Group	n.a.	(:	
BIDS	Oct-20	Infrastructure	C*boe	n.a.		



Source: Crunchbase, Capital IQ, company filings, Blackpeak Capital.

Transaction values include potential earnouts

Acquiring company was a Special Purpose Acquisition Company (SPAC)

Global: Selected fintech mergers and acquisitions

		Transaction overvie	w	Details	S
Target	Date	Category	Acquirer	Transaction value (A\$m) ¹	Target country
delta FINANCIAL SYSTEMS	Oct-20	Wealth & super	bravura	41	
Bisnode	Oct-20	Data	dun & bradstreet	2,924	
W	Oct-20	Payments	Klarna.	n.a.	
SEEDRS	Oct-20	Wealth & super	crowdcube	n.a.	
Livegenic	Oct-20	Insurtech	CLAIMCENTRAL® CONSOLIDATED	n.a.	
Red Flag Croup	Oct-20	Regtech	REFINITIV 🔫	n.a.	
SHOPKEEP [®]	Nov-20	Payments	\delta lightspeed	680	
O JGOO	Nov-20	Payments	mode	n.a.	
VERAFÎN	Nov-20	Regtech	Nasdaq	3,758	
IHS Markit	Nov-20	Data	S&P Global	63,215	
LL amasoft°	Nov-20	Data	蕊coupa	2,044	
CAROTRONICS	Dec-20	Payments	APOLLO MHUDSON EXECUTIVE	3,094	
Paysafe:	Dec-20	Payments	FOLEY TRASIMENE ACQUISITION CORP.	7,565 ²	
Upserve	Dec-20	Payments	\delta lightspeed	586	
paybright	Dec-20	BNPL	affirm	346	*







ANZ: Comparable listed companies





ASX listed fintech companies

			Overv	riew		Multiples					
		Perfe	ormance	Capital	lisation	EV/ Re	venue	EV/ E	BITDA	P	/E
Company	Industry Vertical	Share price	52 week share price low/ high	Equity Value (A\$m)	Enterprise Value (A\$m)	FY2020A	FY2021E	FY2020A	FY2021E	FY2020A	FY2021E
ANZ Fintech											
FINEOS	Insurtech	\$3.70	\$2.16 / \$5.75	1,116	1,064	7.4x	5.9x	n.m.	n.m.	n.m.	n.m.
EML	Payments	\$4.18	\$1.20 / \$5.70	1,512	900	7.7x	5.1x	n.m.	17.0x	n.m.	44.0x
OFX	Payments	\$1.23	\$0.91 / \$1.55	300	266	1.9x	n.a.	9.4x	n.a.	14.8x	n.a.
Pushpay	Payments	\$1.81	\$0.59 / \$2.42	1,863	1,903	9.3x	7.8x	n.m.	25.3x	n.m.	34.3x
Tyro	Payments	\$3.19	\$0.97 / \$4.53	1,619	1,512	7.5x	5.9x	n.m.	n.m.	n.m.	n.m.
ClearView	Wealth & Super	\$0.40	\$0.19 / \$0.47	252	127	0.4x	n.a.	n.m.	n.a.	19.2x	n.a.
EQT	Wealth & Super	\$26.48	\$16.18 / \$33.48	553	502	5.3x	5.0x	14.7x	12.8x	28.8x	23.4x
Hub24	Wealth & Super	\$21.34	\$5.98 / \$26.97	1,428	1,400	18.8x	11.0x	n.a.	n.a.	n.m.	76.0x
Netwealth	Wealth & Super	\$15.94	\$4.80 / \$18.71	3,789	3,707	30.6x	25.2x	n.m.	48.3x	n.m.	72.9x
Praemium	Wealth & Super	\$0.66	\$0.19 / \$0.82	331	319	6.4x	4.8x	29.4x	20.3x	68.1x	55.7x
Bravura	Infrastructure	\$3.22	\$2.85 / \$5.98	796	739	2.7x	2.7x	11.4x	13.2x	19.8x	21.4x
Computershare	Infrastructure	\$14.59	\$8.27 / \$18.39	7,891	10,236	3.1x	3.5x	12.8x	13.5x	33.9x	28.0x
IRESS	Infrastructure	\$10.61	\$8.29 / \$14.36	2,024	2,136	3.9x	3.5x	16.8x	15.5x	28.6x	25.9x
Link	Infrastructure	\$5.55	\$2.64 / \$6.65	2,969	3,968	3.2x	3.3x	26.1x	14.0x	n.m.	26.1x
Median						5.8x	5.0x	14.7x	15.5x	28.6x	31.2x
Max						30.6x	25.2x	29.4x	48.3x	68.1x	76.0x
Min						0.4x	2.7x	9.4x	12.8x	14.8x	21.4x

						EV/ Revenue		Price / Book		P/E	
						FY2020A	FY2021E	FY2020A	FY2021E	FY2020A	FY2021E
Lending											
Harmoney	Lending	\$3.00	\$2.01 / \$3.55	303	397	32.1x	5.9x	21.0x	5.9x	n.m.	n.m.
Money3	Lending	\$2.91	\$0.67 / \$3.08	588	716	5.8x	2.2x	2.2x	2.2x	24.3x	16.7x
MoneyMe	Lending	\$1.46	\$0.50 / \$2.00	250	330	7.0x	4.7x	5.3x	4.7x	n.m.	42.2x
Plenti	Lending	\$1.21	\$1.00 / \$1.44	204	n.a.	13.5x	n.a.	3.8x	n.a.	n.m.	n.a.
Prospa	Lending	\$0.85	\$0.40 / \$2.05	138	363	2.7x	1.1x	1.1x	1.1x	n.m.	n.m.
Wisr	Lending	\$0.20	\$0.07 / \$0.34	214	263	35.1x	n.a.	5.7x	n.a.	n.m.	n.m.
Liberty Financial	Lending	\$7.83	\$6.60 / \$8.35	2,377	13,705	16.1x	2.1x	2.4x	2.1x	18.2x	15.4x
Median						13.5x	2.2x	3.8x	2.2x	21.3x	16.7x
Max						35.1x	5.9x	21.0x	5.9x	24.3x	42.2x
Min						2.7x	1.1x	1.1x	1.1x	18.2x	15.4x



ASX/ NZX listed emerging fintech companies

			Overvie	Multiples	Performance			
		Per	rformance		alisation	EV/ Revenue	Share price	
Company	Industry Vertical	Share price	52 week share price low/ high	Equity Value (A\$m)	Enterprise Value (A\$m)	FY2020A	3 months	12 months
ANZ Emerging Fintech								
Payright	BNPL	\$1.00	\$0.80 / \$1.11	89	89	9.0x	n.a.	n.a.
9 Spokes	RegTech	\$0.03	\$0.01 / \$0.06	39	32	5.7x	(16.1%)	62.5%
Complii FinTech	RegTech	\$0.05	\$0.05 / \$0.08	16	17	11.2x	n.a.	n.a.
identitii	RegTech	\$0.16	\$0.08 / \$0.49	22	22	23.3x	(20.0%)	(49.2%)
Kyckr	RegTech	\$0.08	\$0.04 / \$0.11	26	20	8.3x	0.0%	(30.0%)
Change Financial	Payments	\$0.13	\$0.06 / \$0.26	50	46	n.m.	4.2%	(24.2%)
Integrated Payments	Payments	\$0.03	\$0.00 / \$0.06	18	18	11.7x	3.3%	210.0%
IOUpay	Payments	\$0.17	\$0.00 / \$0.28	74	74	11.5x	66.7%	2257.1%
Novatti	Payments	\$0.26	\$0.08 / \$0.42	59	64	5.8x	10.6%	30.0%
QuickFee	Payments	\$0.40	\$0.13 / \$0.98	89	110	n.a.	(25.9%)	21.2%
Smartpay	Payments	\$0.75	\$0.25 / \$1.12	162	183	7.0x	21.0%	33.9%
Cashwerkz	Wealth & Super	\$0.32	\$0.11 / \$0.37	64	59	46.8x	120.7%	68.4%
Raiz	Wealth & Super	\$0.95	\$0.30 / \$1.40	71	58	5.9x	31.3%	8.6%
SelfWealth	Wealth & Super	\$0.57	\$0.10 / \$0.82	116	111	21.7x	(17.5%)	227.5%
Cashrewards	Diversified	\$1.80	\$1.64 / \$2.20	142	142	n.a.	n.a.	n.a.
Credit Clear	Diversified	\$0.75	\$0.44 / \$1.20	168	167	25.7x	n.a.	n.a.
Douugh	Diversified	\$0.17	\$0.05 / \$0.49	111	111	n.a.	n.a.	n.a.
IncentiaPay	Diversified	\$0.03	\$0.01 / \$0.06	19	20	0.5x	(10.0%)	58.8%
iSelect	Diversified	\$0.29	\$0.18 / \$0.51	62	58	0.5x	(6.6%)	(39.4%)
Xplore Wealth	Diversified	\$0.19	\$0.04 / \$0.22	55	54	2.3x	193.7%	208.3%
IODM	Infrastructure	\$0.16	\$0.06 / \$0.20	90	89	n.m.	(3.0%)	18.5%
Median		·	· · · · · · · · · · · · · · · · · · ·			8.7x	1.7%	32.0%
Max						46.8x	193.7%	2257.1%
Min						0.5x	(25.9%)	(49.2%)



ASX/ NZX listed BNPL companies

		Overv	iew			Multiples		Operating	g metrics
Company	Perf	Performance		Capitalisation		EV/ Revenue		Revenue growth	
	Share price	52 week share price low/ high	Equity Value (A\$m)	Enterprise Value (A\$m)	FY2020A	FY2021E	FY2020A	FY2020A	FY2021E
BNPL									
Afterpay	\$118.00	\$8.01 / \$151.22	33,648	33,501	74.4x	35.4x	33.5x	106.6%	110.3%
Humm	\$1.13	\$0.38 / \$2.12	557	2,749	6.1x	6.4x	0.8x	(6.3%)	(4.8%)
Laybuy	\$1.30	\$1.23 / \$2.30	227	198	28.7x	6.4x	3.8x	64.7%	348.1%
OpenPay	\$2.26	\$0.32 / \$4.98	244	215	12.0x	6.6x	3.2x	63.8%	82.2%
Sezzle	\$6.17	\$0.35 / \$11.83	1,209	1,188	16.2x	10.4x	14.0x	285.6%	56.2%
Splitit	\$1.30	\$0.21 / \$1.93	580	600	67.1x	29.1x	n.a.	281.6%	130.4%
Zip	\$5.29	\$1.05 / \$10.64	2,865	3,921	25.0x	10.6x	10.1x	91.0%	135.9%
Zebit	\$0.98	\$0.92 / \$1.50	92	99	0.9x	0.5x	3.3x	(12.4%)	95.7%
Median	·	·			20.6x	8.5x	3.8x	77.9%	103.0%
Max					74.4x	35.4x	33.5x	285.6%	348.1%
Min					0.9x	0.5x	0.8x	-12.4%	-4.8%



ASX listed traditional banks and finance

		Overview			Multiples				Banks KPIs		
		Perfo	rmance	Capitalisation	P	/E	Price/	Book	Ke	y metrics (F)	(20)
Company	Industry Vertical	Share price	52-week share price low/ high	Equity Value (A\$m)	FY2020A	FY2021E	FY2019A	FY2020E	CET1	NIM	Cost-to- Income
ANZ Traditional	Banks										
Auswide	Challenger bank	\$5.94	\$3.30 / \$6.83	254	13.7x	11.1x	1.0x	n.a.	11.1%	2.0%	62.5%
BNK Bank	Challenger bank	\$0.70	\$0.39 / \$0.80	67	12.6x	n.a.	n.a.	n.a.	20.9%	1.6%	72.7%
MyState	Challenger bank	\$4.96	\$3.15 / \$6.17	457	15.2x	13.1x	1.4x	n.a.	11.1%	1.9%	62.8%
ANZ	Bank	\$22.70	\$14.10 / \$27.29	64,129	17.9x	13.2x	1.1x	1.0x	11.3%	1.6%	53.8%
Bendigo	Bank	\$9.32	\$5.32 / \$10.63	4,959	25.7x	15.7x	0.9x	0.8x	9.3%	2.3%	62.7%
BOQ	Bank	\$7.74	\$4.51 / \$8.58	3,521	30.6x	14.3x	0.8x	0.8x	9.8%	1.9%	54.2%
CBA	Bank	\$82.11	\$53.44 / \$91.05	145,499	15.1x	19.8x	2.0x	1.9x	11.6%	2.1%	45.9%
NAB	Bank	\$22.60	\$13.20 / \$27.49	74,389	29.1x	15.2x	1.2x	1.2x	11.5%	1.8%	54.1%
Suncorp	Bank	\$9.74	\$7.30 / \$12.82	12,436	13.6x	14.7x	1.0x	1.0x	9.3%	1.9%	57.3%
Westpac	Bank	\$19.37	\$13.47 / \$25.96	70,580	30.8x	13.8x	1.0x	1.0x	11.1%	2.0%	63.1%
Median					16.6x	14.3x	1.0x	1.0x	11.1%	1.9%	59.9%
Max					30.8x	19.8x	2.0x	1.9x	20.9%	2.3%	72.7%
Min					12.6x	11.1x	0.8x	0.8x	9.3%	1.6%	45.9%



Financial technology verticals

Challenger banks

- Neo-banks
- Challenger bank
- Banktech





Wealth & super

- Wealth management
- Superannuation
- Robo advice
- Savings platforms
- Investment platforms

Cashwerkz.





Payments

- Payment networks
- Merchant acquiring
- Online payments
- Remittances / FX
- Pre-paid cards, eWallets
- Payments focused banks
- POS devices









Insurtech

- P&C, life, health
- Digital broking
- Claims and risk management

COVER GENIUS





Regtech

- Electronic ID (KYC, AML)
- Fraud detection
- Al & data analytics

VIX VERIFY

Red Marker

Al Powered Compliance

- **Platforms**
- Compliance automation

Kyckr



prospa

credible

Infrastructure

- Market infrastructure
- Core banking systems
- Managed accounts

LINK Asset Services





Diversified

Non-bank/ lending tech

Lending marketplaces

Non-bank lenders

Specialist lenders Market places

Online brokers

- Comparison and aggregators
- Alternative trading platforms
- Debt management











Important Notice and Disclaimer

This presentation has been prepared by Blackpeak Capital Pty Ltd ABN 52 601 350 841 ("Blackpeak").

It is provided on a confidential basis, and may not be reproduced in whole or in part, nor may any of its contents be disclosed to any other person, without Blackpeak's prior written consent.

This presentation is provided by Blackpeak for general information purposes only, without taking into account any potential investors' personal objectives, financial situation or needs. It should not be relied upon by the recipient in considering the merits of any particular transaction. It is not an offer to buy or sell, or a solicitation to invest in or refrain from investing in, any securities or other investment product. Nothing in this presentation constitutes investment, legal, tax, accounting or other advice. The recipient should consider its own financial situation, objectives and needs, and conduct its own independent investigation and assessment of the contents of this presentation, including obtaining investment, legal, tax, accounting and such other advice as it considers necessary or appropriate.

This presentation has been prepared on the basis of publicly available information and information made available to Blackpeak by the Client. Blackpeak has relied upon and assumed, without independent verification, the accuracy and completeness of all such information. It contains selected information and does not purport to be all-inclusive or to contain all of the information that may be relevant to the Purpose. The recipient acknowledges that circumstances may change and that this presentation may become outdated as a result. Blackpeak is under no obligation to update or correct this presentation.

Blackpeak, its related bodies corporate and other affiliates, and their respective directors, employees, consultants and agents ("Blackpeak Group") make no representation or warranty as to the accuracy, completeness, timeliness or reliability of the contents of this presentation. To the maximum extent permitted by law, no member of the Blackpeak Group accepts any liability (including, without limitation, any liability arising from fault or negligence on the part of any of them) for any loss whatsoever arising from the use of this presentation or its contents or otherwise arising in connection with it. This presentation may contain forward-looking statements, forecasts, estimates and projections ("Forward Statements"). No independent third party has reviewed the reasonableness of any such statements or assumptions. No member of the Blackpeak Group represents or warrants that such Forward Statements will be achieved or will prove to be correct. Actual future results and operations could vary materially from the Forward Statements. Similarly, no representation or warranty is made that the assumptions on which the Forward Statements are based may be reasonable. No audit, review or verification has been undertaken by the Blackpeak Group or an independent third party of the assumptions, data, results, calculations and forecasts presented or referred to in this presentation.

The recipient acknowledges that neither it nor Blackpeak intends that Blackpeak act or be responsible as a fiduciary to the recipient, its management, stockholders, creditors or any other person. Each of the recipient and Blackpeak, by accepting and providing this presentation respectively, expressly disclaims any fiduciary relationship and agrees that the recipient is responsible for making its own independent judgments with respect to any transaction and any other matters regarding this presentation.

The Blackpeak Group may have interests in the securities and other investment products referred to in the presentation, including being directors of, or may have or may in the future act in various roles including as underwriter, dealer, broker, lender or financial advisor to their issuers and may receive fees, brokerage or commission for acting in those capacities.

Further, the Blackpeak Group may act as a market maker or buy or sell those securities and other investment products as principal or agent and as such may effect transactions which are not consistent with this information.





40 – 42 Young St Sydney New South Wales 2000

www.blackpeakcapital.com.au

Copyright © blackpeak capital Pty Ltd (ABN 52 601 350 841). All rights reserved. Australian Financial Services Licence: 472221